|--|

WTAMU COLLEGE OF EDUCATION AND SOCIAL SCIENCES DEGREE WITH CERTIFICATION

2017-2018

ID#

_____ DATE_____

DEGREE BA or BS MAJOR Social Sciences CERTIFICATION Social Studies (Grades 7-12)

TExES TESTS <u>160 & 232</u>

NOTE: CHECK CURRENT REQUIREMENTS FOR ADMISSION/RETENTION IN TEACHER EDUCATION PROGRAM

A. GENERAL EDUCATION (42 hours)	HRS	GRADE	D. SOCIAL STUDIES (48 hours)	HRS	GRADE
ENGL 1301 (10)	3		(Must make a "C" or better and a 2.75 gpa combined with s		"D" & "E")
COMM 1315 or 1318 or 1321 (10)	3		HIST 2302 Historian's Craft		
MATH 1314,1316,1324,1325,1332,1350, 2412, or 2413 (20)	3		HIST 2311 Western Civilization		core
ANSC 1319, BIOL 1406 or 1408; 1407 or 1409; 1411, 1413;	3				
CHEM 1405 or 1411, 1412; ENVR 1407;GEOL 1401 or 1403; 1402, 1404; PHYS 1401, 1402, 1411,1412,2425, 2426; PSES 1301,1307 (30)	3		6 hrs from: HIST 2315, 2321, 2323, 2370, 2371, 2372	3	
ANTH 2351, ENGL 2321, 2326, 2331, 2341, 2343; *HIST 2311, 2323, 2372; PHIL 1301, 2374; SPAN 2311, 2312, 2313, 2315, 2374 (40)	3				
ARTS 1303,1304; DANC 2303, MUSI 1306, 1307,1310; or THRE 1310 (50)	3		HIST elective (3000-4000 level)	3	
HIST 1301, 1302, 2301 , 2381 (60)	3		HIST elective (3000-4000 level)	3	
HIST 1301, 1302, * 2301 , 2381 (60)	3				
POSC 2305 (70)	3		ECON 2301 Prin of Macroeconomics	-	core
POSC 2306 (70)	3		ECON 2302 Prin of Microeconomics	3	
AGBE 2317, COMM-2377, CRIJ 1301, *ECON 2301, ECON-2302; PSYC 2301, SOCI 1301 (80)	3		ECON elective (3000-4000 level)	3	
AGRI 2300, BIOL lab hrs (from Code 30), BUSI 1304, CHEM lab hrs (from Code 30), CIDM 1105, CIDM 1301 or CIDM 1315; CS 1301, ENGL 1101, 1302, 2311; ENVR lab	3				
hour (from Code 30), FIN 1307, GEOL lab hrs (from Code 30), IDS 1071 (1-3 hours), PHIL 2303, PHYS labs hrs (from Code 30), Extra Math hrs (from Code 20) (90)	3		GEOG 1302 or GEOG 3308	3	
			PSYC elective (any level)	3	
			SOCI elective (any level)	3	
B. PROFESSIONAL DEVELOPMENT (21 hours)					
(Must make a "C" or better and a 2.75 gpa combined w	ith sec	tions B & C)		3	
EDPD 3340 Educational Foundations	3		POSC 2305 American Government	-	core
EDPD 4340 Classroom Management	3		POSC 2306 American State & Local Government	-	core
EDRD 4386 Secondary Reading in Content Area	3		3 hrs from: POSC 3365, 4366, 4367, 4368	3	
EDSE 4320 Teaching in Secondary School	3		3 hrs from: POSC 3301, 3303, 3305, 3312, 3318, 4381	3	
EDSE 4330 Teaching in Secondary School II	3		3 hrs from: POSC 3311, 3313, 3315, 3317, 4370, 4371	3	
EDSE 4340 Student Teaching	3		POSC 4333 or 4335	3	
EDSE 4341 Student Teaching	3		3 hrs POSC (one not taken above): POSC 3301, 3303, 3305, 3311, 3312, 3313, 3315, 3317, 3318, 4333, 4335, 4370, 4371, 4381	3	
C. ADDITIONAL REQUIREMENTS (6 hours)			E. ADDITIONAL CERTIFICATION REQUIREMENTS:	3	
(Must make a "C" or better and a 2.75 gpa combined w	ith sec	tions B & C)	(Must make a "C" or better)		
EPSY 3341 Educational Psychology	3		HIST 2301 Texas History Survey	-	core
EPSY 3350 Children with Special Needs	3				
			F. BA (6)/BS (6) Requirements: (6 hours)		
Must take for certification (HIST 2301)					
Must take for major (HIST 2311)					
Must take for major (ECON 2301)			DEGREE HOURS TOTAL: 123 (54 advanced)		

COURSES NOT COUNTED TOWARDS DEGREE:

The university reserves the right to change admission, curriculum and/or degree requirements, and certification requirements to comply with state and federal policy/laws/regulations. The student assumes full responsibility for meeting all university requirements and for keeping current with changes that may affect graduation and/or certification.

TEXES TEST
PPR:
CONTENT:

	Hrs (a)	Hrs (c)	Hrs (e)	Gr Pts	GPA
TRANSFER					
WTAMU					
TOTAL					

Hrs Needed	
Hrs Completed	
Total Hrs	

Grade Point Deficiencies

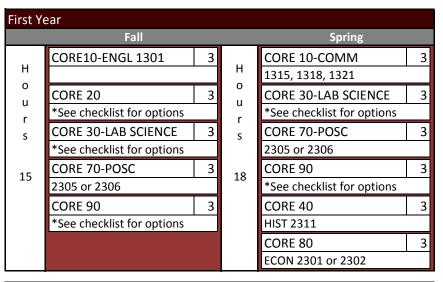


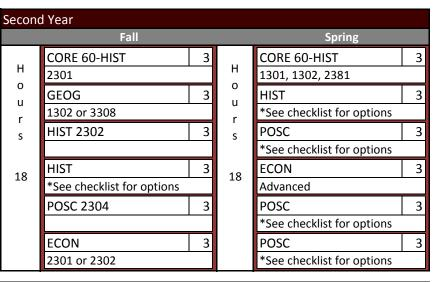
Social Studies (Grades 7-12) College of Education and Social Sciences Advising Services Bachelor of Arts or Bachelor of Science BA.SOC.STU/SCI.EDS or BS.SOC.STU/SCI.EDS

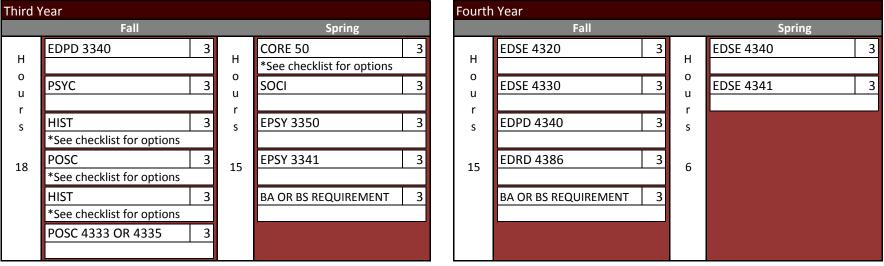
OM 415 651-2668

Degree Plan Total Hours: 123

Major Code: 848







DISCLAIMER: This curriculum guide should be used in conjunction with the corresponding degree checklist for general planning purposes only. The degree checklist (later a student's official degree plan) should be referred to as the comprehensive list of all courses required for the degree. An official degree plan is required after completing 45 hours. Students should always seek the advice of their academic adviser before scheduling classes.